	2. Construction		4. Aggregate Effects			Conclusions
000	000000000	00000	000000000	00000	00	0

Measuring Geopolitical Risk

Dario Caldara Matteo lacoviello

Federal Reserve Board

April 11, 2022 - Columbia University

DISCLAIMER: The views expressed are solely the responsibility of the authors and should not be interpreted as reflecting the views of the Board of Governors of the Federal Reserve System or of anyone else associated with the Federal Reserve System.

Geopolitical Risks Receive a Lot of Attention

Geopolitical risks are often cited by policy-makers, investors, and media as key determinants of economic decisions.

- 75% of investors worry about geopolitical risk (Gallup Survey 2017).
- Geopolitical risk salient risk to outlook for BoE, ECB, IMF, WB.

Higher geopolitical risks can:

- 1. Heighten perception of disastrous outcomes
- 2. Make investment in risky projects less attractive.
- 3. Lower consumer confidence

Do Geopolitical Risks Have Economic Consequences? How Do We Measure Them?

What We Do: Definition and Measurement

- 1. Construct text-based indicator of geopolitical risk—GPR Index—measuring frequency of articles in leading newspapers discussing adverse geopolitical events.
 - Focus on wars, terrorism, tensions between states;
- 2. Separate threats of adverse geopolitical events from their realization and escalation.

GPR Index highly correlated with narrative measure of geopolitical risk.

GPR Index correlated with firms' own assessment of geopolitical risks.

What We Do: Empirical Evidence

• Aggregate analysis:

Higher GPR reduces investment, employment, and stock returns. Effects driven both by threat of adverse geopolitical events and by

their realization.

Higher GPR is also associated with increased probability of disaster outcomes, and has large effects on the tail of the GDP distribution.

• Firm-level analysis:

Reduction in firm-level investment stronger for firms highly exposed to aggregate GPR.

Idiosyncratic GPR reduces firm-level investment

Definition: Geopolitics and Geopolitical Risk

- Geopolitics: how geography affects politics and relations among states.
- Geopolitical Risk is the threat, realization, and escalation of adverse events associated with wars, terrorism, and any tensions among states and political actors that affect the peaceful course of international relations.
- The GPR index is a continuous measure of risk. Higher values measure:
 - higher current intensity of negative events (e.g. more wars)
 - higher probability of negative events in the future
 - higher expected intensity of future negative events

1. Introduction 2. Construction 3. Validation 4. Aggregate Effects 5. Firm-Level Effects 000 0●0000000 00000 000000000 00000

Measurement: Newspaper Searches

• The geopolitical risk (GPR) index is measured by the **frequency** of newspaper articles discussing adverse geopolitical events.

$$GPR \propto \frac{\mathcal{G}}{\mathcal{U}}$$

- $\mathcal{G}:$ articles mentioning adverse geopolitical events;
- $\mathcal{U}:$ total number of articles
- Recent index (from 1985): Chicago Tribune; Los Angeles Times; NYT; WSJ; WaPo; Phil.Enquirer; Daily Telegraph; FT; Guardian; The Globe and Mail.
- Historical index (since 1900): NYT, Chicago Tribune, and WaPo
- Risks as covered/perceived by the English-speaking press.

Measurement: Selecting Terms in set \mathcal{G}

- We create query comprising two bags of words, the first bag containing topic words (e.g. war words, nuclear words, terrorism words), the second bag containing either "threat" or "act" words for each topic.
- The selection of topic words is based on:
 - definition of the phenomenon itself;
 - human reading and textual analysis of 44,000 front pages of NYT from 1900 through 2020;
 - extensive analysis of key dates and language used by the newspapers of that period in describing geopolitical events and their synonyms.
- Notes:
 - We exclude from searches articles containing words (such as movie, anniversaries, obituaries, books) associated with false positives.
 - We account for the evolution of language over time.

The Search Terms

A. Search categories and search queries

	Category	Search Query	Peak (Month)
	1. War risks	War_words N/2 Risk_words	Sudetenland German occupation (September 1938)
War 2 Threats	2. Peace threats	Peace_words N/2 Peace_disruption_words	Iran Crisis of 1946 (April 1946)
	3. Military buildup, sanctions, embargoes	Military_words AND buildup_words	Iraq invades Kuwait (August 1990)
	4. Nuclear Threats	Nuke_bigrams AND Risk_words	Nuclear Ban Treaty Negotiations (August 1963)
	5. Terrorist Threats	Terrorism_words N/2 Risk_words	9/11 (October 2001)
War	6. Beginning of war	War_words N/2 War_begin_words	Pearl Harbor (December 1941)
	7. Escalation of war	Actors_words N/2 Actors_fight_words	Battle of Normandy (D-Day) (June 1944)
	8. Terrorist Acts	Terrorism_words N/2 Terrorism_act_words	9/11 (September 2001)

The Search Terms

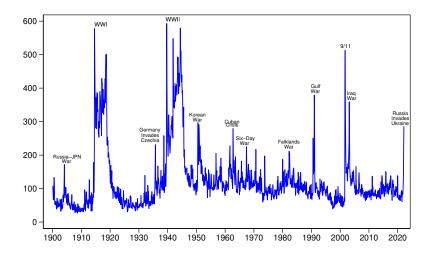
B. Search words

Topic Bags	Exact Phrases
War_words	war OR conflict OR hostilities OR revolution* OR insurrection OR uprising OR revolt OR coup OR geopolitical
Peace_words	peace OR truce OR armistice OR treaty OR parley
Military_words	military OR troops OR missile* OR "arms" OR weapon* OR bomb* OR warhead*
Nuke_bigrams	"nuclear war*" OR "atomic war*" OR "nuclear missile*" OR "nuclear bomb*" OR "atomic bomb*" OR "h-bomb*" OR "hydrogen bomb*" OR "nuclear test"
Terrorism_words	terror* OR guerrilla* OR hostage*
Actor_words	allie* OR enem* OR insurgen* OR foe* OR army OR navy OR aerial OR troops OR rebels
Risk/Act Bags	Exact Phrases
Risk_words	<pre>risk* OR warn* OR fear* OR threat* OR concern* OR danger* OR doubt* OR crisis OR troubl* OR disput* OR tension* OR imminen* OR inevitable OR footing OR menace* OR brink OR scare OR peril*</pre>
Peace_disruption_words	threat* OR menace* OR reject* OR peril* OR boycott* OR disrupt*
Buildup_words	buildup* OR build-up* OR sanction* OR blockad* OR embargo OR quarantine OR ultimatum OR mobilis*
War_begin_words	begin* OR start* OR declar* OR begun OR began OR outbreak OR "broke out" OR breakout OR proclamation OR launch* OR wage*
Actor_fight_words	advance* OR attack* OR strike* OR drive* OR shell* OR offensive OR invasion OR invad* OR clash* OR raid* OR launch*
Terrorism_act_words	attack OR act OR bomb* OR kill* OR strike* OR hijack*

 1. Introduction
 2. Construction
 3. Validation
 4. Aggregate Effects
 5. Firm-Level Effects
 In Progress
 Conclusions

 000
 00000000
 00000
 00000
 0000
 00
 0
 0

The Geopolitical Risk Index

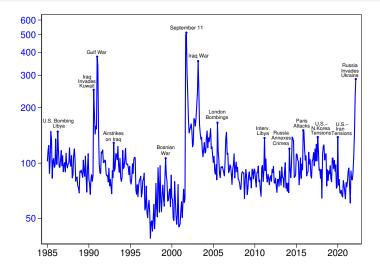


Note: Data from Historical Index until 1984, and from Recent Index from 1985. Index equals 100 in the 1985-2019 period.

 1. Introduction
 2. Construction
 3. Validation
 4. Aggregate Effects
 5. Firm-Level Effects
 In Progress
 Conclusions

 000
 00000000
 00000
 00000
 00000
 00000
 00
 0
 0

The Recent Geopolitical Risk Index



GPR available at https://www.matteoiacoviello.com/gpr.htm

 1. Introduction
 2. Construction
 3. Validation
 4. Aggregate Effects
 5. Firm-Level Effects
 In Progress
 Conclusions

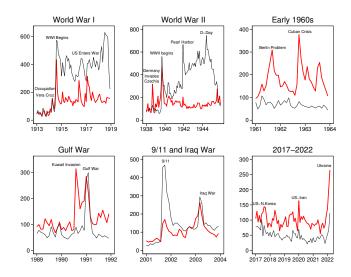
 000
 00000000
 00000
 00000
 0000
 0000
 00
 0
 0

Geopolitical Threats and Geopolitical Acts

- GPR index captures a convolution of shocks to various moments of the distribution of geopolitical events.
- We break the index down into:
 - Geopolitical Threats (GPT): Search categories 1 to 5;
 - Geopolitical Acts (GPA): Search categories 6 to 8.
- Main idea: Many spikes in GPT and GPA associated with realization of geopolitical acts...
- ... Yet, some movements in GPT may happen when no underlying act materializes.



Geopolitical Threats and Geopolitical Acts



Is the Index Plausible?

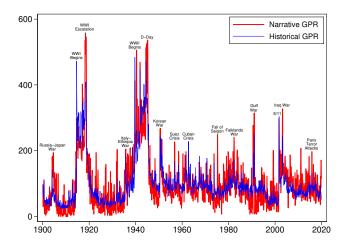
- Does the Index Pass a Plausibility Test?
- Could Changes in the Use of Language Matter?
- How Does the Index Compare with Other Indicators of Conflict and War News?

	2. Construction	3. Validation ○●○○○	4. Aggregate Effects			Conclusions 0
Newsp	aper He	adlines	5			
•	"Al the News That's Fit to Print,"		lew York Ti	MCCS.		
	HITLER	DEMAND	S FULL FRENC	H SURRENDER	700 10 2;	
				S OR NO' REPL' R FOR AMERICA		
	BOOM FOR WILLKIE Sen	ate Hearings Ordered	DEFENSE IN TRADE BRITAIN IS BOMBED	The International Situation (CELEMINY I	IS BRIEF	



The Narrative GPR Index

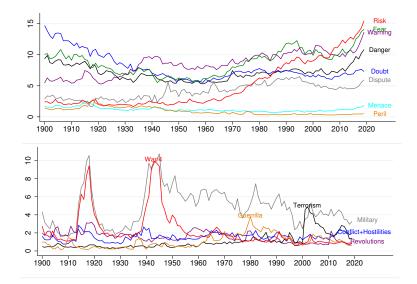
We read 44,000 daily front pages of NYT and code them 0, 1, 2, or 5 depending on coverage of geopolitical events



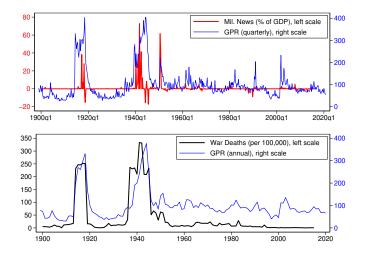
Note: Data from 1900 through 2019. Both series indexed to 100 in the 1900-2019 period.



Use of Words over Time



GPR and Other War Indicators



NOTE: Time-Series Comparison of GPR Index and GPR shocks with Military News variable from Ramey (2011) and with war deaths.

Geopolitical Risk and Economic Activity

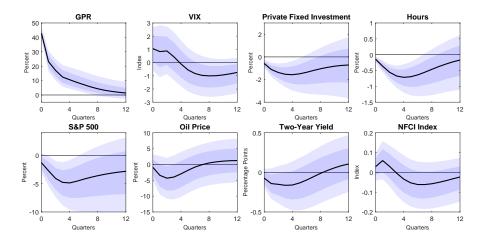
- 1. VAR Evidence for the United States since 1985: Threats matter as much as acts
- 2. Panel Regressions since 1900: GPR predicts economic disasters across countries
- 3. Panel Quantile Regressions since 1900: How GPR affects distribution of economic variables across countries

1. Introduction 2. Construction 3. Validation 4. Aggregate Effects 5. Firm-Level Effects In Progress Conclusions 000 00000000 00000 00000 00000 00000 00000

Quarterly VARs: Threats and Acts

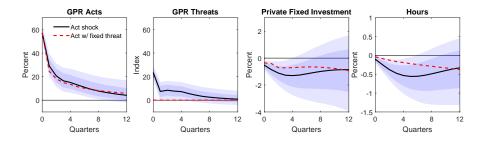
- GPR Specification: LGPR, VIX, BFI, EMP, S&P500, OIL, T02YR.
- Acts vs. Threats: Replace LGPR with LGPA & LGPT
- Identification (I): Cholesky with GPR indexes ordered before economic variables ⇒ Contemporanous exogeneity.
- Identification (II): LGPA ordered 1st and LGPT 2nd in Cholesky
 - GPA shocks capture realization of adverse geopolitical events.
 - GPT shocks capture higher threat of adverse geopolitical events.
- Sample: 1985Q1-2019Q4

Quarterly VAR: 2-SD GPR Shock





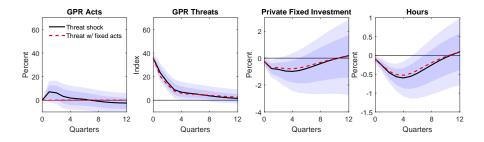
Quarterly VAR: 2-SD GPA Shock



 1. Introduction
 2. Construction
 3. Validation
 4. Aggregate Effects
 5. Firm-Level Effects
 In Progress
 Conclusions

 000
 00000000
 00000
 00000
 0000
 0000
 0000
 0000
 0000
 0000
 0000
 0000
 0000
 0000
 0000
 0000
 0000
 0000
 0000
 0000
 0000
 0000
 0000
 0000
 0000
 0000
 0000
 0000
 0000
 0000
 0000
 0000
 0000
 0000
 0000
 0000
 0000
 0000
 0000
 0000
 0000
 0000
 0000
 0000
 0000
 0000
 0000
 0000
 0000
 0000
 0000
 0000
 0000
 0000
 0000
 0000
 0000
 0000
 0000
 0000
 0000
 0000
 0000
 0000
 0000
 0000
 0000
 0000
 0000
 0000
 0000
 0000
 0000
 0000
 0000
 0000
 0000
 0000
 0000
 0000
 0000</t

Quarterly VAR: 2-SD GPT Shock



 1. Introduction
 2. Construction
 3. Validation
 4. Aggregate Effects
 5. Firm-Level Effects
 In Progress
 Conclusions

 000
 00000000
 00000
 00000
 00000
 00000
 00000
 00000
 00000
 00000
 00000
 00000
 00000
 00000
 00000
 00000
 00000
 00000
 00000
 00000
 00000
 00000
 00000
 00000
 00000
 00000
 00000
 00000
 00000
 00000
 00000
 00000
 00000
 00000
 00000
 00000
 00000
 00000
 00000
 00000
 00000
 00000
 00000
 00000
 00000
 00000
 00000
 00000
 00000
 00000
 00000
 00000
 00000
 00000
 00000
 00000
 00000
 00000
 00000
 00000
 00000
 00000
 00000
 00000
 00000
 00000
 00000
 00000
 00000
 00000
 00000
 00000
 00000
 00000
 000000
 00000
 000000
 <t

Geopolitical Risk and Economic Activity

- 1. VAR Evidence for the United States since 1985: Threats matter as much as acts
- 2. Panel Regressions since 1900: GPR predicts economic disasters across countries
- 3. Panel Quantile Regressions since 1900: How GPR affects distribution of economic variables across countries

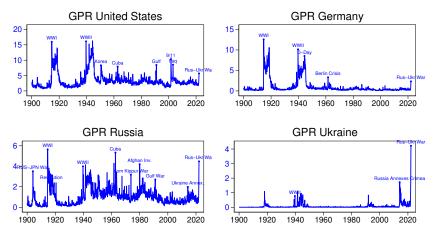
Geopolitical Risk and Tail Risks

- Does GPR affect probability of economic disaster / conditional distribution of macroeconomic variables? Yes
- We use yearly data for a panel of 26 countries. Sample runs from 1900 through 2019.
- For each country, we construct a country-specific measure of geopolitical risk controlling for relative intensity of GPR in that country.



Country-Specific GPR

GPRC: share of articles simultaneously: (1) mentioning GPR and (2) naming country in question.



 1. Introduction
 2. Construction
 3. Validation
 4. Aggregate Effects
 5. Firm-Level Effects
 In Progress
 Conclusions

 000
 00000000
 00000
 00000
 0000
 0000
 00
 0
 0

Geopolitical Risk and Economic Disasters

• Is high GPR associated with higher probability of economic disaster?

	(1)	(2)	(3)	(4)	(5)	(6)	(7)
	Disaster	Disaster	Disaster	Disaster	Disaster	Onset	Ending
GDP Growth t-1	-0.0071*	-0.0062*	-0.0056	-0.0065	-0.0056*	-0.0009	0.0012
	(0.0030)	(0.0030)	(0.0030)	(0.0032)	(0.0026)	(0.0010)	(0.0010)
GPR	0.1753***	0.1144***	0.0337		0.1001***	0.0180	-0.0175
	(0.0223)	(0.0241)	(0.0469)		(0.0236)	(0.0237)	(0.0094)
Country GPR		0.0940***	0.0842***		0.0794***	0.0664*	-0.0090
		(0.0160)	(0.0170)		(0.0175)	(0.0295)	(0.0105)
Dummy WWI/WWII			0.3328				
5			(0.1761)				
GPR Spikes				0.1692***			
				(0.0246)			
Country GPR Spikes				0.0821***			
				(0.0122)			
Dummy Pre-1946					0.2437***		
					(0.0490)		
Dummy 1946-1972					0.1152*		
					(0.0467)		
Constant	0.2309***	0.2289***	0.1947***	0.1762***	0.1112**	0.0401*	0.1180***
	(0.0252)	(0.0273)	(0.0341)	(0.0302)	(0.0320)	(0.0185)	(0.0130)
Observations	3,056	3,056	3,056	3,056	3,056	2,447	609
\mathbb{R}^2	0.20	0.20	0.21	0.18	0.26	0.13	0.02
Countries	26	26	26	26	26	26	26
Country Fixed Effects	No	Yes	Yes	Yes	Yes	Yes	Yes

Table 3: Geopolitical Risk and Economic Disasters

Standard errors in parentheses clustered by country and year.

* p < 0.05, ** p < 0.01, *** p < 0.001

 1. Introduction
 2. Construction
 3. Validation
 4. Aggregate Effects
 5. Firm-Level Effects
 In Progress
 Conclusions

 000
 00000000
 00000
 00000
 0000
 00
 0
 0
 0

Geopolitical Risk and Quantile Regressions

• Does GPR affects the shape of the conditional distribution of macroeconomic variables?

	(1) GDP Growth(t+1)	(2) TFP Growth(t+1)	(3) Military Exp.(t+1)
OLS	-0.35 (0.22)	$^{-0.22}_{(0.27)}$	2.15*** (0.39)
Quantile			
q50	-0.24 (0.22)	-0.04 (0.14)	0.63** (0.19)
q10	$^{-1.44*}_{(0.63)}$	-1.86*** (0.45)	0.16*** (0.03)
q90	$ \begin{array}{c} 0.30 \\ (0.30) \end{array} $	1.53** (0.55)	7.08*** (0.55)
Observations Countries	3082 26	2261 19	2681 26

Table 4: Quantile Regression Effects of Country-Specific Geopolitical Risk

Standard errors in parentheses

* p < 0.05, ** p < 0.01, *** p < 0.001

Firm-Level Effects of Geopolitical Risk

- Two questions:
 - Do firms in **industries** more exposed to aggregate geopolitical risks experience a larger decline in investment? Yes
 - Are there idiosyncratic geopolitical risk events that drive variation in investment at the firm level? Yes
- Conceptual framework:

$$GPR_{i,t} = GPR_t + GPR_t\Lambda_k + Z_{i,t}.$$

- Λ_k is industry-exposure to aggregate GPR
- Z_{i,t} is idiosyncratic geopolitical risk.
- Goal: To measure the effects of $GPR_t\Lambda_k$ and $Z_{i,t}$ on firm investment

Industry Effects of Geopolitical Risk

Construction of Industry Exposure

• Construct stock-market based measure of Fama-French 48-group industry exposure to geopolitical risk using daily regressions of industry excess returns on GPR:

$$R_{k,t} = \alpha_k + \beta_k \Delta GPR_t + \varepsilon_{k,t},$$

•
$$\Lambda_k = -sign\left(\beta_k - \overline{\beta}\right)$$

More exposed (negative beta): Entertain, Transportation, Textiles.

- Less exposed (positive beta): Gold, Oil, Defense.
- We estimate:

$$\log ik_{i,t+2} = \alpha_i [+\alpha_t] + \beta_h \left(\Lambda_k \Delta \log GPR_t \right) + dX_{i,t} + \varepsilon_{i,t+2}$$
(1)

Firm-Level Effects of Geopolitical Risk

Construction of Firm-Level Exposure

Two steps:

- 1. Search the earnings call transcripts for geopolitical (GP) terms
 - E.g., war*, militar*, terror*, conflict*
 - Frequency of GP matches indicates the intensity of geopolitical risks in a conference call
- 2. Search transcripts for risk (R) terms in close proximity to GP terms
 - E.g., risk*, threat*, tension*, attack*
 - Must appear within 10 words

 GPR_i , t = Number of joint instances of GP and R (normalized by number of words in the call)

1. Introduction 2. Construction 3. Validation 4. Aggregate Effects 5. Firm-Level Effects In Progress Conclusions 000 00000000 00000 000000 00000 00 0 0

Firm-Level GPR on Investment

• Estimate:

$$\log ik_{i,t+2} = \alpha_i + \alpha_{k,t} + \gamma Z_{i,t} + d X_{i,t} + \varepsilon_{i,t+2}$$
(2)

• α_i and $\alpha_{k,t}$: firm and industry-time fixed effects

 γ : response of log *ik* in t + 2 to change in firm-level GPR ($Z_{i,t}$) in quarter t

• $X_{i,t}$: firm cash flows and Tobin's Q, log $ik_{i,t-1}$.

5. Firm-Level Effects 00000

Table 5: Geopolitical Risk and Firm-Level Investment

Effects of GPR at firm level

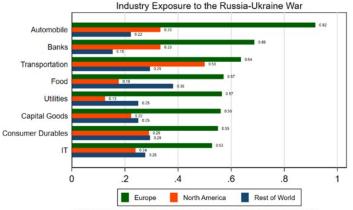
IK(t+2)	(1)	(2)	(3)	(4)
Δ GPR × Dummy Industry Exposure	-0.67*	-0.69*		
	(0.27)	(0.26)		
GPR Firm-Level			-0.62*	
			(0.30)	
ΔGPR	-1.37			
	(1.19)			
Political Risk Hassan et al.				-0.76**
				(0.25)
Cash Flow	2.71***	2.78***	2.64***	2.47***
	(0.46)	(0.46)	(0.37)	(0.30)
Tobin's Q	8.92***	7.94***	8.94***	9.48***
·	(1.68)	(1.56)	(0.95)	(0.90)
IK(t-1)	0.31***	0.30***	0.24***	0.26***
	(0.01)	(0.01)	(0.01)	(0.01)
Observations	375,300	375,300	94,978	112,262
Firm Fixed Effects	Yes	Yes	Yes	Yes
Time Effects	No	Yes	Yes	Yes
R-squared	0.45	0.47	0.59	0.58
Sample	85Q1-19Q4	85Q1-19Q4	05Q1-19Q4	05Q1-19Q4

* p < 0.05, ** p < 0.01, *** p < 0.001

 1. Introduction
 2. Construction
 3. Validation
 4. Aggregate Effects
 5. Firm-Level Effects
 In Progress
 Conclusions

 000
 00000000
 00000
 00000
 00000
 0000
 0
 0
 0

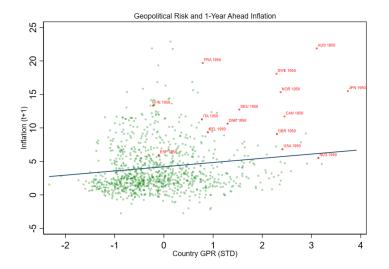
Industry-Level Geopolitical Risks



Source Staff calculations: Exposure is calculated as the fraction of firms' earnings call transcripts with membros of the Russiaul Kraine War from March 1st 2022 - And fill 2022. Industries are classified using the industries in the Food, Beyreinge & Tobecoo and Food & Staples, Retaining groups while IT includes all and submits in the Food, Beyreinge & Tobecoo and Food & Staples, Retaining groups while IT includes all and Starms in the Food, Beyreinge & Tobecoo and Food & Staples, Retaining around while IT includes all and Semiconductors & Semiconductor Equipment. Russian and Ukrainian firms are removed from the Europe region.



Geopolitical Risks and Inflation





Conclusions

- Geopolitical risk has adverse negative effects on real activity
 - The effect on investment varies across firms and industries.
- Adverse effects of geopolitical risk are driven by the threat and realization of adverse geopolitical events.
- On our GPR webpage—together with all data for the US—you can also find GPR index for many other countries.