




Cellphone Location Data

- Data collected from opt-in users only
- Most accurate geolocation source
- Sourced from multiple apps

BEACON







Non-compliant Inaccurate Fraudulent





Data Size

We have the largest, most accurate panel of opt-in data in the market



100MM+

Monthly active users

1 in 4

US smartphone users

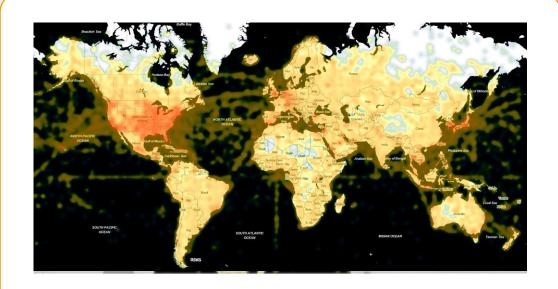


100+

Median data points per user/per day

6 Trillion+

Data points



Global coverage





Data Curation

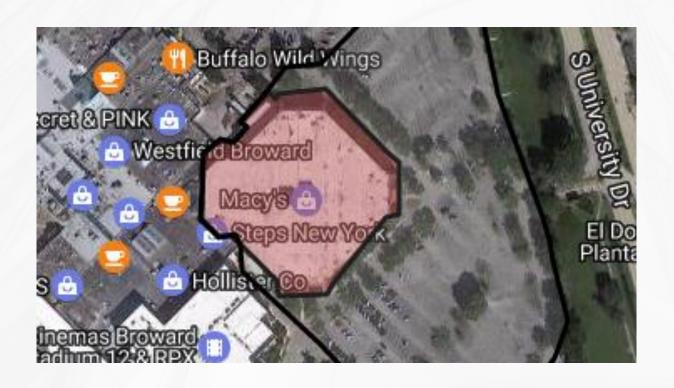
We have built the largest and most accurate Point Of Interest (POI) data-set in the market.

Broad Coverage

150MM POIs, including every building in the US and over 20mm business locations

Pol curation

Over 1.6mm hand-drawn locations







CostCo: traffic leading indicator of revenue

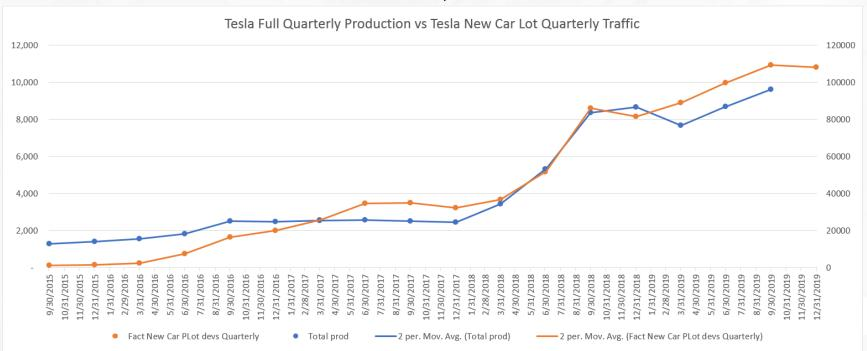





Tesla: factory traffic measures production

Correlation: 0.98

Q4 2019 Total Production Forecast*: 95,201 Tesla Model 3 Production Forecast: 79,045





	Q3 2019				
Model 3 Production					
Advan Estimated	79,486				
Company Reported	79,837				
Delta	-0.4%				
Models S & X Production					
Advan Estimated	15,909				
Company Reported	16,318				
Delta	-2.5%				
Total Production					
Advan Estimated	95,395				
Company Reported	96,155				
Delta	-0.8%				

^{*} Data up to 10/23/2019, extrapolating till the end of Q4 2019.





Advan vs Reported Visitation Counts

Tests vs actual ground truth observations

Event	Location	Date	Reported traffic	Advan Estimate	Delta
Garth Brooks Concert	Empower Field stadium	6/8/2019	84,500	83,993	0.60%
Panthers vs Rams NFL	Bank of America Stadium	9/8/2019	72,005	71,840	0.23%
Superbowl 2019	Mercedes Benz Stadium	2/3/2019	70,081	70,769	-0.97%
Visitor counters	L'Enfant Plaza	9/18/2019	22,657	22,780	-0.54%



Free-form query: Vegas Strip after attacks

